Campus Safety



How much crime is reported on UVU's campus?



Literature Reviews

Study 1: Victimization and crime. They tried to identify other variables on and off college campuses that were causing crime. They found surrounding campus location had little effect on crime but dormitory size was a better indicator.

Study 2: Focused on crimes reported on college campuses and compared different colleges. They found a problem with the numbers changing every year and there was no uniformity across the campuses.

Study 3: Social experiment. They put up a sign on the bike rack on campus letting the criminals know they were being watched and found the results to be positive. Crime was not removed from campus but it was moved from the bike racks to other areas.



Literature Reviews

Study 4: Campus victimization. Hypothesized that universities are highly attractive locations for crime. They found that violent crimes were not common on campus but property crimes showed a high occurrence.

Study 5: Misuse of prescription stimulants. They had students report how often they misused prescription drugs throughout college. There was a higher level in freshmen and sophomores and students said they used these drugs to get high, stay awake, or prolong the effects of other drugs in their system.



The Survey

Sample Size: 500 students

Responses: 60 students

Confidence Interval: 95% + 5

Response Rate: 12%



How we sought to increase our response rate: We sent 2 follow up emails to each of the 500 students. The emails were sent a week apart. The survey length was also limited to increase number of responses.



Demographics

Of 60 Respondents: (some number mistakes)

- 51 full-time Students ----- 8 part-time students
- Aged between 18 ---- and 56 years old
- 27 Male ----- 23 Female ----- 1 other



• 38 White ----- 9 Latino ----- 1 Asian ----- 2 Native Hawaiian/ Pacific Islander

Unanticipated Problems

The population didn't understand the complete definition of being a victim of crime, could have defined "victim"

Should have made forced response





Victims of Crime


Utah Valley Uniform Crime Report 2015

- 3 out of 48 people claimed to be victims of crime at UVU
- This is much higher than what is reported to the UCR. The problem is that many crimes go unreported and we found that larceny is much higher than is actually reported
- We compared the data we collected to the UCR

| 2015 Crime In U | | Index Crimes By Agency | | | | | | | | | |
|--------------------------------|------------|------------------------|------|---------|--------------------|----------|---------|---------------------|-------|--------------------|---------------------|
| Agency | Population | Homicide | Rape | Robbery | Aggravated Assault | Burglary | Larceny | Motor Vehicle Theft | Arson | Crime Index Totals | Crime Rate per 1000 |
| OREM DPS | 94,457 | 1 | | 14 | 17 | 196 | 1,784 | 123 | 2 | 2,145 | 22.71 |
| PAYSON PD | 19,548 | 0 | 4 | 2 | 5 | 50 | 308 | 16 | 1 | 386 | 19.75 |
| PLEASANT GROVE PD | 38,052 | 0 | 4 | 3 | 9 | 39 | 224 | 15 | 0 | 294 | 7.73 |
| PROVO PD | 115,264 | 0 | 45 | 16 | 77 | 234 | 1,972 | 138 | 2 | 2,484 | 21.55 |
| SPANISH FORK PO | 37,935 | 0 | 1 | 2 | 9 | 53 | 353 | 19 | 1 | 438 | 11.55 |
| SPRINGVILLE PD | 32,286 | 0 | 11 | 5 | 21 | 68 | 438 | 14 | | 557 | 17.25 |
| LONE PEAK PD | 28,224 | 0 | 7 | 0 | 1 | 46 | 124 | 13 | 0 | 191 | 6.77 |
| SALEM PO | 8,957 | 0 | 1 | 0 | 3 | | 66 | 0 | 0 | 78 | 8.71 |
| SANTAQUIN PO | 11,991 | 0 | 0 | 0 | 2 | 19 | 86 | 13 | 0 | 120 | 10,01 |
| BYU PD | 0 | 0 | 1 | 0 | 0 | 9 | 141 | 4 | 0 | 155 | 0.00 |
| LINDON PD | 10,810 | 0 | 1 | 0 | 4 | 30 | 202 | 13 | 0 | 250 | 23.13 |
| MAPLETON PO | 9,232 | 0 | 0 | 0 | 0 | 17 | 85 | 1 | 0 | 103 | 11.16 |
| UTAH VALLEY UNIVERSITY PD | 0 | 0 | 0 | 1 | 0 | 5 | 69 | 2 | 0 | 77 | 0.00 |
| UTAH COUNTY MAJOR CRIMES TASK | 0 | 0 | 0 | 0 | 0 | 0 | 5 | 1 | 0 | 6 | 0.00 |
| UTAH COUNTY ATTY - INVESTIGATI | 0 | See Arrest Data | | | | | | | | 0 | 0.00 |
| SARATOGA SPRINGS PD | 25,407 | 0 | 4 | 0 | 10 | 27 | 170 | 6 | 5 | 222 | 8.74 |
| UTAH COUNTY TOTALS | 575,205 | 3 | 135 | 46 | 220 | 1,050 | 7,368 | 400 | 13 | 9,333 | 16.23 |

Victimization Type





- There were 9 accounts of victimization that occured on campus.
 Which means that there was multiple accounts of victimization on only 3 people!
- Theft was the most common crime was that of 4 accounts of theft followed by 2 accounts of stalking, 2 accounts of assault and 1 sexual assault.

 8% chance of being a victim of theft less than 0% according to the UCR

The Findings of Public Perception of Crime at UVU



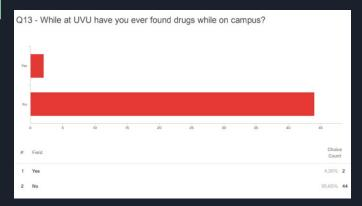
- 82.69% of the respondents feel either extremely safe or somewhat safe at UVU with only 4% feeling unsafe or extremely unsafe
- 54.9% are either somewhat and extremely uncomfortable leaving belongings unattended.
- 71% of the respondents felt that the parking lot was the most unsafe area on campus followed by 17% saying the locker room. If I did this study again I would ask where crime took place from those who experienced it. 8% of the people we surveyed have experienced car break ins at UVU!
- This is important because people feel safe at campus less so when they leave their items unattended. Considering the sample data surveyed it is very unsafe to leave items unattended at UVU

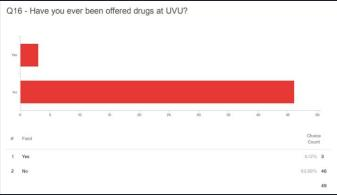
Drugs on Campus



After looking at the survey results regarding drugs on campus we have found that UVU does experience drug use. We found that 22% of students have seen people doing drugs here on campus. The area reported to have the most drug use was the courtyard followed by the hallways. The other two areas that reported having drug use were the parking lot and cafeteria.

Drugs on Campus



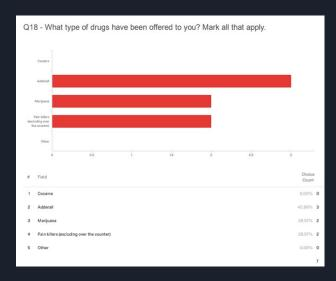


In our survey we asked students if they had ever found drugs while on campus or if they have ever been offered drugs here at UVU. Two students who took the survey said that they had found drugs on campus. One student found the drugs in the bathroom while the other found them in the hallway. Three students said that they had been offered drugs on campus. The students who got offered drugs were offered drugs in the courtyard.

Drugs on Campus



The survey also allowed us to opportunity to find the common drugs found here on campus. The drugs that were found here on campus were adderall and marijuana. The drugs that were offered to students were painkillers, adderall, and marijuana. Adderall being the most common drug being offered.



Theft at UVU Campus

- 70% of students believe there is between 1 to 50 accounts of cases of victimization per semester. Which
 compared to UCR data would make sense for a calendar year, but not compared to the data we
 collected.
- 27 people claimed to know people that have experienced theft on campus!
- When asked if they were a victim of theft more people identified as being a victim of theft than just a generic victim 12.5% or 6 people in our survey. 90% only experienced theft once
- Most common victims of theft are Freshmen making up 50% of the theft victims. Electronics are the most commonly stolen property.
- Personal information was stolen on one account. Yet no one claimed to be a victim of identity theft.
- The property that was stolen was tied for first in the parking lot and main halls. Making up over 50%. Moreover most victims surveyed believe it happened in the afternoon. Theft takes place in plain view when students are on campus.



Resolution of Theft on Campus

- 80% did not report theft on campus.
- Campus police were not used in any of these surveyed theft recovery cases. 60% had no help at all
- No one felt that UVU was responsible for theft
- When asked Which of these options do you think would be the most effective in reducing crime on campus? Increased Student Awareness 30.00% Greater Police Presence 18.00% All of the Above 40.00% which included more security cameras and other category which includes more firearms presence on campus.

Effects of Being a Victim

- 60% of the responses felt they were emotionally and/or mentally affected. Only 20% felt they were unaffected and 20% focused on being monetarily affected.
- 67% felt they were somewhat affected by theft, whereas only 33% said they were not at all affected.



Conclusion

• Statistically crime is higher on UVU campus then reported via the UCR

2015 UCR reported 69 theft cases for 34,000 students. We found 4 cases within our 48 respondents

 While the UCR does not have data on drug related crime, we found there to be a moderate amount of drug related activity

 These statistics can change from year to year however, our findings show that there are significant amounts of crime going unreported at UVU